

Alfa Laval LKH Multistage

Centrifugal pumps

Introduction

The Alfa Laval LKH-110, LKH-110P and LKH-120P pumps are highly efficient multistage centrifugal pumps for use in hygienic applications. Precision-engineered and available with up to four stages, these LKH Multistage Pumps deliver high energy efficiency. Their optimized design, premium motor, tight tolerances and advanced impeller design minimize recirculation and reduce energy consumption.

Applications

Available in two-, three or four-stage models, the LKH Multistage Pumps save space and energy by replacing up to three booster pumps in a line. Used primarily in high-pressure applications with low capacity, they withstand system pressures up to 40 bar and deliver differential pressures up to 19 bar at 50 Hz. Designed for Cleaning-in-Place (CIP), the pumps are suitable for, but not limited to, many types of filtration applications across the food, beverage, home-personal care, biotechnology and pharmaceutical industries.


Benefits

- Energy efficient: superior efficiency resulting in reduced energy consumption and CO2 footprint.
- Hygienic: designed according to the most stringent hygienic design standards and with verified effective CIP cleanability.
- High inlet pressure: designed for inlet pressures up to 40 bar and can therefore be used in the most demanding applications within filtration.
- High differential pressure: reduced need for serial pump installations saves space and energy.

Standard design

All media contacting steel components like pump casing parts, impellers, and backplate are in W. 1.4404 (AISI 316L). A stainless steel shroud protects the motor and four adjustable stainless steel legs support the complete unit.

As standard, the LKH multistage pump is equipped with an internal single mechanical shaft seal but is also available with a flushed shaft seal. The secondary seal of the flushed seal is a long-lasting lip seal. The front-loading shaft seal makes maintenance fast, easy and inexpensive. It takes just a few minutes to replace the shaft seal. In addition, the balanced design minimizes the risk of seal opening during unforeseen pressure shock.



TECHNICAL DATA

Materials	
Product wetted steel parts:	W. 1.4404 (316L) and duplex steel
Other steel parts:	Stainless steel
Inside surface finish:	Standard blasted
Product wetted elastomers:	EPDM
Ratary seal face:	Carbon
Stationary seal face:	Silicon Carbide

Motor

Foot-flanged motor according to the IEC metric standard, 2 poles = 3000/3600 rpm at 50/60 Hz, IP 55 (with drain hole with labyrinth plug), insulation class F. Standard motors with a fixed ball bearing on drive side are fitted to LKH-110 pumps whereas special motors with special bearings are required for LKH-110P and LKH-120P pumps.

Motor sizes	
50Hz:	2.2 - 75 kW
60Hz:	2.5 - 80 kW

Min/max motor speed 2 poles: 2.2 - 75 kW: 900 - 3600 rpm

Warranty

Extended 3-years warranty on LKH Multistage pumps. The warranty covers all non wear parts on the condition that genuine Alfa Laval Spare Parts are used.

Connections for FSS:

6mm tube/Rp 1/8"

OPERATING DATA

Temperature	
Temperature range:	-10°C to +140°C (EPDM)
Flush media:	Max 70°C

Flushed shaft seal	
Water pressure inlet:	Max. 1 bar
Water consumption:	0.25 - 0.5 l/min

Water consumption:	0.25 - 0.5 l/min
Connections for flushed and double mechanical shaft seal	
LKHPF 10 - 70:	1/8" G

Max inlet pressure (Temperature < 40°C)

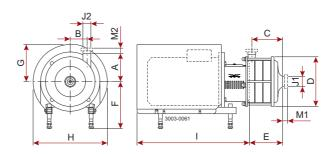
	Speed and shaft seal material Max 50Hz Max 60Hz									
Pump size			SiC/SiC Max inlet		C/SiC		SiC/SiC		Motor	Backplate
	bar	psi	bar	psi	bar	psi	bar	psi		
LKH-112	10	145	10	145	10	145	10	145	Std.	Std.
LKH-113	10	145	10	145	10	145	10	145	Std.	Std.
LKH-114	10	145	10	145	10	145	10	145	Std.	Std.
LKH-112P	N/A	N/A	30	435	N/A	N/A	30	435	Special	Reinforced
LKH-113P	N/A	N/A	30	435	N/A	N/A	30	435	Special	Reinforced
LKH-114P	N/A	N/A	25	363	N/A	N/A	25	363	Special	Reinforced
LKH-122P	10	145	30	435	N/A	N/A	30	435	Special	Std.
LKH-123P	10	145	30	435	N/A	N/A	30	435	Special	Std.
LKH-124P	N/A	N/A	25	363	N/A	N/A	20	290	Special	Std.

(Temperature > 40°C)

	Speed and shaft seal material Max 50Hz Max 50Hz									
Pump size	C/SiC		SiC/SiC Max inlet		C/SiC pressure		SiC/SiC		Motor	Backplate
	bar	psi	bar	psi	bar	psi	bar	psi		
LKH-112	10	145	10	145	10	145	10	145	Std.	Std.
LKH-113	10	145	10	145	10	145	10	145	Std.	Std.
LKH-114	10	145	10	145	10	145	10	145	Std.	Std.
LKH-112P	N/A	N/A	20	290	N/A	N/A	15	218	Special	Reinforced
LKH-113P	N/A	N/A	20	290	N/A	N/A	20	290	Special	Reinforced
LKH-114P	N/A	N/A	20	290	N/A	N/A	20	290	Special	Reinforced
LKH-122P	10	145	30	435	N/A	N/A	30	435	Special	Std.
LKH-123P	10	145	30	435	N/A	N/A	30	435	Special	Std.
LKH-124P	N/A	N/A	25	363	N/A	N/A	20	290	Special	Std.

Dimensions

(mm)



Pump specific measures

Pump Model	LKH-112	LKH-113	LKH-114	LKH-122	LKH-123	LKH-124
A	140	140	140	265	265	265
В	86	86	86	112	112	112
С	76	118	160	85	142	200
D	256	256	256	335	335	335
E	108	138	178	112	169	226

Motor specific measures

Motor IEC	IEC90	IEC100	IEC112	IEC132	IEC160	IEC180	IEC200	IEC250
Motor kW	2.2	3.0	4.0	5.5/7.5	11/15/18.5	22	30/37/45	55/75
F(max)*	262	282	285	304	332	352	372	446
G	157	185	198	196	262	286	399	394
<u>H</u>	288	325	359	383	485	533	670	738
1	434	516	497	597	791	842	980	1051

^{*}Possible to reduce dimension F by min. 59 mm for all pump models. For smaller models it will be possible to reduce dimension F even further.

Motor overview

Pump Model	LKH-112	LKH-113	LKH-114	LKH-122	LKH-123	LKH-124
Moter range (IEC)	IEC90-IEC132	IEC112-IEC160	IEC132-IEC180	IEC180-IEC200	IEC180-IEC250	IEC200-IEC250

Dimensional data are based on 2 pole, ABB motors.

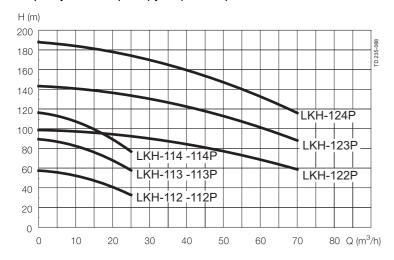
Connections

		LKH-112	LKH-112P	LKH-122
Pump Model		LKH-113	LKH-113P	LKH-123
		LKH-114	LKH-114P	LKH-124
Clamp ISO 2027	M1	21		
Clamp ISO 2037	M2	21		
Union ISO(IDF)	M1	21		
Official (IDI)	M2	21		
Union DIN/ISO	M1	22		
OHIOH DHVISO	M2	22		
Union SMS	M1	20		
Official Sivio	M2	20		
Union (BS)RJT	M1	27		
0111011 (D3)1101	M2	27		
Union DS	M1	20		
011011 D3	M2	20		
Union DIN/DIN	M1	22		
Official Diff Diff	M2	22		
Clamp ASME BPE	M1	-		
Olamp Adivic Bi C	M2	-		
Heavy duty clamp	M1		29	29
- Trouvy daty clamp	M2		29	29
Flange acc. To EN1092	M1		-	56
	M2		-	56
J1*		51 / 2"	51 / 2"	76.5 / 3"
J2*		38 / 1.5"	38 / 1.5"	63.8 / 2.5 "

^{*} Other dimensions available on request.

ESE00266/4

Frequency: 50Hz - Speed (synchr): 3000 rpm



Options

- A. Impeller with reduced diameter.
- B. Flushed shaft seal.
- C. Rotating seal face of Silicon Carbide.
- D. Product wetted elastomers NBR or FPM (FPM only with LKH-110).
- E. Adjustable pads.

Ordering

Please state the following when ordering:

• If the inlet pressure is higher than 10 bar it is necessary to order a special version with a modified motor and a stronger backplate.: For exact specification, please use the Anytime Configurator.

Use the following designation

- Pump size.
- Version, hygienic or industrial.
- Connections.
- Impeller diameter.
- Motor size.
- Voltage and frequency.
- Flow, pressure and temperature.
- Density and viscosity of the product.
- Options.

Alfa Laval reserves the right to change specifications without prior notification.

How to contact Alfa Laval